



This report was created by the EMS Director of Tri-Town EMS in an effort to report on the activities pertaining to the operations of the Ambulance Service.

REPORTING MONTH/YEAR:	August 2021
REPORT DATE:	September 2, 2021

1. EMS OPERATIONS	 Tri-Town EMS' service area saw 106 EMS incidents. 101 EMS Incidents were handled by Tri-Town EMS
	• 54 Transports (50.94%)
	 Updated 2022 Draft Budget was completed and write-
	up finished.
	 Active Shooter Event drill on August 14th with the Pembroke Police Department and the Pembroke Fire Department.
	 Service has been participation in the Pembroke Hazardous Mitigation Committee project.
	 Reached out to 11 area municipal ambulance services requesting their billing rates. Work started on looking at increases to the Service Billing Rates for 2022.
	EMS Detail - Deerfield Fair and Amoskeag Regatta
	has reached out to the Service for coverage.
2. AMBULANCES /	AMBULANCE 3: (Back-up)
EQUIPMENT	• 4,665 Miles
	Ambulance 3 was used on 1 EMS Incidents, 1 Detail
	and 1 Drill.
	AMBULANCE 8: (Primary)
	• 92,420 miles
	Ambulance 8 was used on 100 EMS Incidents
	• Driver's side mirror does not tilt up/down.
	Ambulance 8 will need new tires this fall.
	DURABLE MEDICAL EQUIPMENT (DME):
	Service started documenting refrigerator
	temperatures of both ambulances after it was noted
	Ambulance 8 refrigerator temperature was high. It
	was noticed that the refrigerator temperature goes
	high when the ambulance is BOTH out of the station
	on hot days. Seems the refrigerator struggles to
	maintain temperature. Being monitored. Best data
	from research is the medications in the
	refrigerator are fine with the fluctuation in temperature and as long as they do not go over
	100F. Also noted, highest temperature recorded in
	the refrigerator was 60F.
	the refrigerator was our.

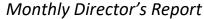






		Ambulance 3 & Ambulance 8 Stryker Stretchers received their annual maintenance on 9/1/21									
	• Ambulance 8 Stryker Load System was serviced on 9/1/21										
	Both WIFI devices in the ambulances are in need of replacement. The batteries have swelled and the										
		backing to the devices are broken.									
3. STAFFING	FULL TIME PARAMEDICS: 4										
	PART TIME STAFF	=: 2	Α	EMT: 1	PARAMED	DIC: 1					
	PER DIEM STAFF:	21	EM	IT:6 AEMT	:9 PAR	AMEDIC	:6				
	• No cha	nges to	Ser	vice staf	fing in	Augus	t				
		_		ons were	_	_		vice.			
4. TRAINING	MONTHLY NCCP			Off for							
	MONTHLY ARTIC			EMS1 Art	icle:	"10 Thi	ings vo	ou			
				need to							
				Analgesia	a"; 0.2	5 CEU's	s, 17/2	27			
				employee	s comple	eted.					
	MONTHLY SKILLS	TRAINING	3 :	7/27 emp.	loyees	complet	ted				
	MONTHLY SHIFT	TRAINING	•	EMS Podca	ast: "l	No Lauq	ghing				
		Matter - Beta Blocker Overdose";									
				0.25 CEU		27 empl	loyees				
				complete			- ~				
	MONTHLY MEDIC	CATION		"Nitrogl	_			5,			
	REVIEW:		Г	17/27 em	1	1	1	1			
5. QUALITY	MONTH	<u>IV's</u>	<u>l.O.</u>	<u>'s</u> <u>ETT</u>	<u>RSI</u>	KING	<u>BiPAP</u>	VENT			
ASSURANCE /	Attempted	46	_	_	_		_	-			
QUALITY	Success	40	_	-	_						
IMPROVEMENT	Percentage (%)	86.96%	-	-	-						
(QA/QI)	12-MONTHS	IV'S	1.0.	's ETT	RSI	KING	BiPAP	VENT			
	Attempted 653 8 8 1 8							3			
	Success										
	Percentage (%) 77.2% 75.0% 87.5% 100%										
				review 1							
	Incidents			ls logged		_					
	General reminders are needed to ensure completeness										
	of Patient Care Reports / EMS Incident Reports.										



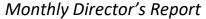




FINANCES

LINE NAME	BUDGETED	MONTH	YTD
Ambulance Revenue	\$445,000.00	\$28,106.75	\$270,121.77
Allenstown Payment	\$225,081.00		\$112,540.50
Pembroke Payment	\$283,383.00		\$141,691.50
Miscellaneous Revenue	\$2,500.00		
Interest	\$1,000.00	\$30.68	\$265.95
TOTAL REVENUE	\$956,964.00	\$28,137.43	\$524,619.72
Full Time Salaries	\$260,342.00	\$19,520.07	\$162,090.79
Per Diem Salaries	\$260,540.00	\$17,514.33	\$134,809.24
Overtime	\$34,795.00	\$3,928.86	\$30,163.81
Health Insurance	\$99,368.00	\$7,468.25	\$59,746.00
Dental Insurance	\$5,400.00	\$548.67	\$4,389.36
Life Insurance	\$150.00	\$16.80	\$120.00
Disability Insurance	\$3,350.00	\$263.03	\$2,186.26
Social Security	\$34,379.00	\$2,539.72	\$19,646.29
Medicare	\$8,541.00	\$630.83	\$4,594.71
NH Retirement	\$33,135.00	\$3 , 296.92	\$23,313.39
Uniforms	\$6,250.00	\$312.95	\$416.90
Training & Certification	\$15,750.00	\$600.00	\$1,551.47
Legal Services	\$10,200.00		\$245.00
Telephone	\$6,000.00	\$491.92	\$3,614.20
Contracted Billing Services	\$22,250.00	\$1,615.99	\$11,988.20
Accounting Services	\$5,800.00		\$5 , 800.00
Building Maintenance	\$1.00		
Ambulance & Life Pack Lease	\$1.00		
Liability Insurance	\$8,500.00		\$8,445.00
Unemployment Compensation	\$700.00		\$769.56
Worker's Compensation	\$12,000.00		\$14,824.13
Department Supplies	\$19,760.00	\$475.37	\$10,018.00
Postage	\$1,750.00		\$3.63
Fuel	\$8,000.00	\$459.91	\$3 , 319.95
Office Supplies	\$3 , 050.00	\$35.00	\$1,970.60
Transcription Service	\$900.00		
Medical Equipment (Maint.Repl)	\$6,200.00		\$4,057.20
Radio/Communications Equipment	\$1,000.00		
Medical Evaluation	\$5 , 072.00		\$1,694.96
Vehicle Maintenance & Repair	\$6,500.00	\$362.52	\$8,756.02
Computer/Software	\$2,010.00		\$7,607.00
Equipment & Vehicle Replacement	\$75 , 000.00		
TOTAL EXPENDITURES	\$956,694.00	\$60,081.14	\$526,141.67
REVENUE (-) EXPENDITURES		(\$31,943.71)	(\$1,521.95)
TRANSFER from FUND BALANCE			
TRANSFER from CIP			
BUDGET BALANCE			\$430,822.33



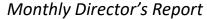




INCIDENT DATA

TOTAL N		400				2020	4201	
TOTAL Number of Incident		106				ist 2020 –	•	
	Allenstown		49			st 2020 –		
	Pembroke		65		(Augu	st 2020 –	64)	
	Bow			0				
	Chichester			0				
	Concord			5				
	Deerfield			0				
	Epsom			1				
	Hooksett			1				
	Loudon			0				
	Northwood			0				
	Pittsfield			0				
INCIDENTS Handled by Tri	-Town EMS	101	L		(Augu	ıst 2020 –	111)	
Mutual Aid RECEIVED from	n other Departments	5			(Augu	ıst 2020 –	9)	
	Bow Fire Dept.			0				
	Chichester Fire Dept.			0				
	Concord Fire Dept.			4				
	Epsom Fire Dept.			0				
Hooksett Fire Dept.				1				
	Pembroke Fire Dept.			0				
Mutual Aid GIVEN to Othe	u Communities	7			10	ot 2020	71	
Mutual Ald Given to Othe	er Communities	,			(Augu	ıst 2020 –	<i>'</i>)	
TOTAL Number of Patient'	's TRANSPORTED to the	54			(Augu	ıst 2020 –	65)	
	Concord Hospital			42	(77.78	3%)		
	Catholic Medical Center (CMC)			5	(9.269	•		
	Elliot Hospital			7	(12.96	•		
					,	,		
Average CALL LENGTH in T	TIME (Dispatch until Clear from Ca	II) 1	L	Hours	0	Minutes	50	Sec
Average Reaction Time (Di	Average Reaction Time (Dispatch until Ambulance Responds)			Hours	0	Minutes	50	Sec
Average Response Time (D	Average Response Time (Dispatch until Ambulance On Scene)			Hours	5	Minutes	35	Sec
Average On-Scene Time	Average On-Scene Time			Hours	15	Minutes	3	Sec
Average Transport Time			0	Hours	19	Minutes	39	Sec
Average at Hospital Time			0	Hours	20	Minutes	33	Sec







EMS INCIDENTS by DISPATCH REASON

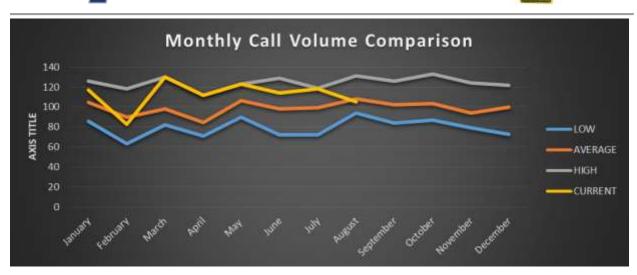
INCIDENT COMPLAINT REPORTED by DISPATCH (EMD CODE)	<u>OCCURANCE</u>
Falls (17)	18
Breathing Problems (6)	12
Chest Pain (Non-Traumatic) (10)	10
Sick Person (26)	9
Abdominal Pain/Problem	8
Medical Alarm (32)	8
MVC / Transportation Incident (29)	6
Assault (4)	5
Psychiatric / Behavioral / Suicide Attempt (25)	4
Unknown Problem / Person Down (32)	4
Diabetic Problem (13)	3
Lift / Invalid Assist	3
Allergic Reaction / Stings / Bites (2)	2
Dizziness (26)	2
Pain (26)	2
Seizure (12)	2
Stroke / CVA / TIA (28)	2
Unconscious / Syncope (31)	2
Altered Mental Status (26)	1
Hemorrhage / Laceration / Bleeding (21)	1
No Other Appropriate Choice	1
Traumatic Injury (30)	1

PROCEDURES ADMINISTERED

PROCEDURE PERFORMED	OCCURANCE
Cardiac: ECG Monitoring (4-Lead or Defib Pads)	49
Vascular: IV/Extremity Vein Catheterization	46
Assessment: Patient Assessment	41
Cardiac: 12-Lead ECG Obtained	26
COVID/FLU: Surgical Mask Placed on Patient	22
Assessment: Orthostatic Vital Signs	4
Ortho: Spinal Motion Restriction Applied w/ C-Collar	2
Assessment: Stroke Exam	1
Cardiac: 15-Lead ECG Obtained	1
Ortho: Spinal Assessment	1
Respiratory: etCO2 Digital Capnography	1
Soft Tissue: General Wound Care	1

MEDICATION ADMINISTERED

MEDICATION ADMINISTERED	OCCURANCE
Normal Saline	18
Ondansetron / Zofran	15
Oxygen	8
Ketorolac / Toradol	6
Aspirin	5
Albuterol mixed w/ Ipratropium Bromide (DuoNeb)	4
Fentanyl	3
Metoclopramide / Reglan	3
Nitroglycerine	3
Albuterol	2
Lactated Ringers (LR)	2
Methylprednisolone / Solu-Medrol	2
Acetaminophen	1
Dextrose 10% (D10)	1
Dexamethasone (Decadron)	1
Epinephrine 1:1,000 (Epi 1mg/ml)	1
Hydromorphone / Dilaudid	1



		SUNDAY	MONDAY	TUESDAY	WEDNESDAY	THURSDAY	FRIDAY	SATURDAY	
0:00	2:59	2	3	4	0	1	1	0	11
3:00	5:59	2	1	0	1	2	2	0	8
6:00	8:59	1	2	1	2	1	2	0	9
9:00	11:59	3	2	3	4	1	3	1	17
12:00	14:59	1	4	5	2	4	3	2	21
15:00	17:59	2	2	3	3	2	1	2	15
18:00	20:59	3	2	1	1	2	2	1	12
21:00	23:59	1	1	4	4	1	0	2	13
	TOTAL	15	17	21	17	14	14	8	

