

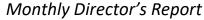


This report was created by the EMS Director of Tri-Town EMS in an effort to report on the activities pertaining to the operations of the Ambulance Service.

REPORTING MONTH/YEAR:	August 2022
REPORT DATE:	September 12, 2022

1. EMS OPERATIONS	 Tri-Town EMS' service area saw 141 EMS incidents in August 2022 126 EMS Incidents were handled by Tri-Town EMS 72 Transports (51.06%) Mutual Aid Companies provided coverage to the Service Area 15 times Mutual Aid was provided to other communities 20 times. Proposed 2023 Budget updated by removing all costs associated with a 53rd pay week. The updated budget write-up was sent out to Board members. On August 17th, the 2023 Budget was presented to the Tri-Town EMS Board of Directors. The budget was discussed and is ready for the Board render a vote on September 14th. Town of Pembroke Safety Committee Meeting on August 2nd. Updated Ambulance Specifications on new ambulance. The Service received an updated quote for the manufacture of the next ambulance. Ambulance 8's Zoll Ventilator was returned to the Service. The Zoll Loaner Ventilator failed during a routine shift test.
	• Ambulance 8's Zoll Ventilator was returned to the
	was received by the Tri-Town EMS Board of Directors, Tri-Town Leadership and other Town officials for Allenstown and Pembroke. AMBULANCE 3: (Back-up) 5,969 Miles Ambulance 3 was not used on any EMS Incidents.







	AMBULANCE 8:	(Prima	ry)						
	• 114,683	miles							
	• Ambulanc	e 8 was	s us	sed of	n E	MS]	Inciden	ts	
	• Opticom	on Ambı	ılan	ice 8	was	not	worki	ng. Sugarloaf	
	Ambulance/Rescue Vehicle checked this out and								
	ordered parts to repair it.								
	Ambulance 8's auto lowering function was								
						_		ed. Sugarloaf	
		_			_			djusted the	
	system.								
	Both fro	nt seat	s n	need '	to b	e re	eplaced	as they are	
	signific					_ `		- 1 3 0	
		_	11						
	DURABLE MEDICA	AL EQUI	PMEI	NT (I	OME)	:			
	• Zoll Ven	tilator	r re	turn	ed t	o th	ne Serv	ice.	
3. STAFFING	FULL TIME PARAME	DICS: 4	:						
	PART TIME STAFF:	3	EMT	Γ:	0	AEN	IT: 2	PARAMEDIC: 1	
	PER DIEM STAFF:	21	EMT	1:6	AEMT	:9	PARAME	DIC:6	
	• The Serv	ice red	-ei 17	red o	ne (1) =	annlica	tion	
	THE BELV	100 100	JCIV	ca o.	110 (Ι) (тррттса	C1011.	
4. TRAINING	MONTHLY NCCP TRAINING:			None for August					
	WONTHEI NEEF TRAINING.								
	MONTHLY ARTICLE	TRAINING	:	JEMS: "Prehospital Trauma					
]	Manag	geme	nt:	Do more	e with less";	
				0.25 CEU's; 25/28 employees				employees	
				compl	lete	d.			
				911 I	Podca	ast:	"The	Struggle is	
				Real:	: Ex	cite	d Deli	rium"; 0.25	
			-	CEU's	s, 2.	5/28	emplo	yees	
				compl	lete	d.			
				15 /0/					
	MONTHLY SKILLS TR							mpleted	
	MONTHLY SHIFT TRA	AINING:						"; 1.0 CEU's,	
				22/28	3 em	ртой	ees coi	mpleted.	
	MONTHLY MEDICATION N/A								
REVIEW:									
	OTHER:		+	N/A					
	OTHEK:			, 21					



Tri-Town Emergency Medical Service





5. QUALITY ASSURANCE / QUALITY IMPROVEMENT (QA/QI)

MONTH	<u>IV's</u>	<u>1.0.'s</u>	<u>ETT</u>	<u>RSI</u>	KING	<u>BiPAP</u>	VENT
Success	46			1	1	1	
Attempted	58						
Percentage (%)	79.31%						
			I			1	
12-MONTHS	<u>IV'S</u>	<u>I.O.'s</u>	<u>ETT</u>	<u>RSI</u>	KING	<u>BiPAP</u>	<u>VENT</u>
Success	547	6	6	3		13	2
Attempted	706	8	7	3			
Percentage (%)	77.5%	75.0%	87.7%	100%			

- Service continues to review 100% of all EMS
 Incidents. Review is logged on a QA log form.
- General reminders are needed to ensure completeness of Patient Care Reports / EMS Incident Reports.
 - o Complete list of procedures that are performed
 - o Missing Vital Signs
 - o Incomplete Demographics.
- 22-0841 Crew recognized a STEMI and provided appropriate care. Feedback from Concord Hospital to come. (Paramedic Brittany Lamontagne and AEMT Timothy St. Germain)



2023 BUDGET OVERVIEW:

2023 Budget Total Amount: \$1,191,133.00

2023 Operational Budget Amount: \$1,116,131.00(Total Budget *minus* CIP

Funds/Purchases)

2023 CIP Payment: \$75,000.00

Factors that led to increases in the 2023 are as follows:

2022 Equity Pay Increases: \$19,552.00
 2023 Cost of Living Adjustment (COLA) is 5.9%: \$31,206.00
 2023 Merit Increases, average of 1.5%: \$7,856.00
 Cost to Operate 2nd Ambulance: \$140,062.00
 2023 Increases to Health Insurance: \$5,940.00

Increase in Payroll Fees (Social Security, Medicare, and NH Retirement from above increases in payroll)
 \$18,088.00

Increase to Budgeted Fuel Costs: \$10,000.00
 TOTAL OF 2023 BUDGETED INCREASES: \$232,704.00

As of July 31st, the 2022 estimated Revenue from Ambulance Billing is \$478.720.00 (+\$23,720.00 above budget).

- Ambulance Revenue for 2023 was increased to \$515,000.00 (+\$60,000.00) to account for organic growth and revenue from the proposed 2nd Ambulance.
- ➤ \$194,000.00 (+\$88,300.00 over the 2022 budget), is budgeted to be transferred into the budget from Unspecified Fund Balance. The goal is to use a minimal amount of these funds with the hope that the Ambulance Billing Revenue will be sufficient for fund the budget without the use of Unspecified Fund Balance.
- With the unknows associated with the 2nd ambulance, Unspecified Fund Balance was used to level fund what each town has for a fiscal responsibility to the Service. Level funding as compared to the 2022 budget. Fiscal Responsibility of both towns come to \$478,632.00
- Three (3) year call percentage for Allenstown was 48.8%, with a fiscal responsibility for 2023 of \$233,587.00 (-\$144.00)
- Three (3) year call percentage for Pembroke was 51.2%, with a fiscal responsibility for 2023 of \$245,045.00 (-\$15,564.00)

NEW AMBULANCE SUMMARY:

- Current Ambulance 8 Specifications.
 - o Ford F550XLT-Diesel
- Quote includes new Stryker Stretcher. Will need to confirm it is the same stretcher we use with no mark up in price from what the Service can purchase the stretcher for. (\$23,367.00)
- > Extra set of emergency lights on the rear wall that are red and flicker on as brake lights.
- Privacy windows no longer available.
- Ambulance Module (box) will be 6 inches longer to accommodate a cardiac monitor door.
- ➤ Cardiac monitor door is the small compartment behind the rear passenger side wheel. This compartment is going to be extended up so that the Cardiac Monitor can be easily removed without entering the ambulance AND can be stored in the ambulance in a functional location.
- Compartment lights added.
- Brush Guard Added.
- > Wheels Painted, same as Ambulance 3.

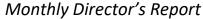
>	Cost of Ambulance as specified:	\$387,238.00	
	Down Payment for Ambulance:	\$67,694.00	(2017 Ambulance 8 \$63,935.00)
>	Balance Upon Delivery:	\$319,544.00	
>	2017 Ambulance 8 Costs:	\$253,324.99	(\$133,913.01 Increase, \$23,367 fo
	Stretcher)		

NOTE:

^{*}Current delivery time is 18-24 months.

^{**}Price may change based on Cost of Chassis at time of Manufacture (Ford F-550)



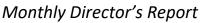




FINANCES

Allenstown Payment \$233,701.00 \$116,8 Pembroke Payment \$260,609.00 \$130,3 Miscellaneous Revenue \$2,500.00 \$1,000.00 Interest \$1,000.00 \$199.92 \$34,014.56 TOTAL REVENUE \$952,810.00 \$34,014.56 \$562,32	067.65
Allenstown Payment \$233,701.00 \$116,8 Pembroke Payment \$260,609.00 \$130,2 Miscellaneous Revenue \$2,500.00 \$1,000.00 Interest \$1,000.00 \$199.92 \$2,000.00 TOTAL REVENUE \$952,810.00 \$34,014.56 \$562,32	850.50
Pembroke Payment \$260,609.00 \$130,2 Miscellaneous Revenue \$2,500.00 \$1,6 Interest \$1,000.00 \$199.92 \$2,500.00 TOTAL REVENUE \$952,810.00 \$34,014.56 \$562,32	
Miscellaneous Revenue \$2,500.00 \$1,000.00 Interest \$1,000.00 \$199.92 \$4 TOTAL REVENUE \$952,810.00 \$34,014.56 \$562,32	
Interest \$1,000.00 \$199.92 \$4 TOTAL REVENUE \$952,810.00 \$34,014.56 \$562,32	
TOTAL REVENUE \$952,810.00 \$34,014.56 \$562,32	647.00
	484.83
	342.08
	873.21
	200.24
	768.08
Dental Insurance \$6,750.00 \$540.44 \$4,3	323.52
Life Insurance \$240.00 \$16.80 \$3	134.00
Disability Insurance \$3,480.00 \$333.52 \$2,3	386.20
Social Security \$35,001.00 \$2,557.70 \$21,	663.76
Medicare \$8,695.00 \$635.30 \$5,3	381.00
NH Retirement \$42,652.00 \$3,454.09 \$27,8	845.64
	262.75
	927.75
	\$40.00
·	527.18
	933.13
	800.00
	641.91
Ambulance & Life Pack Lease \$85,700.00	
Liability Insurance \$10,000.00 \$7,2	261.60
Unemployment Compensation \$775.00 \$	813.35
Worker's Compensation \$14,900.00 \$11,3	324.60
Department Supplies \$16,160.00 \$584.42 \$12,2	212.26
Postage \$1,250.00	\$7.82
	628.20
	368.08
Transcription Service \$900.00 \$2	259.77
Medical Equipment (Maint.Repl) \$8,711.00 \$4,0	057.20
Radio/Communications Equipment \$1,000.00	
Medical Evaluation \$4,670.00 \$108.00 \$1,3	346.00
Vehicle Maintenance & Repair \$8,000.00 \$565.30 \$6,000.00	841.09
Computer/Software \$1,700.00 \$200 \$3	560.00
Equipment & Vehicle Replacement \$75,000.00	
	533.88
TOTAL EXPENDITURES \$1,058,510.00 \$63,117.19 \$604,40	
REVENUE (-) EXPENDITURES (\$29,102.63) (\$42,08	1.43)
TRANSFER from FUND BALANCE \$20,000.00	
TRANSFER from CIP \$85,700.00	
BUDGET BALANCE	








INCIDENT DATA

TOTAL N		141		/ -	.1.2024	406\	
			_		ıst 2021 –	_	
Allenstown		6			st 2021 –		
Pembroke		59 (August 2021 – 63)				63)	
Bow			0				
Chichester			0				
Concord			14 0				
Deerfield							
Epsom			2				
Hooksett			4				
Loudon			0				
Northwood			0				
Pittsfield			0				
INCIDENTS Handled by Tri-Town EMS	:	126		(Augu	ıst 2021 –	101)	
Mutual Aid RECEIVED from other Department	ts :	15		(Augu	ıst 2021 –	5)	
Bow Fire Dept.			0				
Chichester Fire De	pt.		1				
Concord Fire Dept	. .		6				
Epsom Fire Dept.			3				
Hooksett Fire Dep		5					
Pembroke Fire De	pt.		0				
Mutual Aid GIVEN to Other Communities	•	20		ίΔιισι	ıst 2021 –	7)	
Watadi Ala Giver to other communices	•			(Augu	130 2021	,	
TOTAL Number of Patient's TRANSPORTED to HOSPITAL	the	72 (51	06%)	(Augu	ıst 2021 –	54)	
Concord Hospital			58	(80.69	%)		
Catholic Medical (Center (CMC)		3	(4.1%)		
Elliot Hospital			11	(15.39	%)		
·				•	,		
Average CALL LENGTH in TIME (Dispatch until	Clear from Call)	1	Hours	6	Minutes	26	Sec
Average Reaction Time (Dispatch until Ambulance Responds)			Hours	0	Minutes	48	Sec
Average Response Time (Dispatch until Ambul	Average Response Time (Dispatch until Ambulance On Scene)			6	Minutes	33	Sec
Average On-Scene Time			Hours	16	Minutes	21	Sec
Average Transport Time			Hours	20	Minutes	11	Sec
Average at Hospital Time		0	Hours	23	Minutes	40	Sec



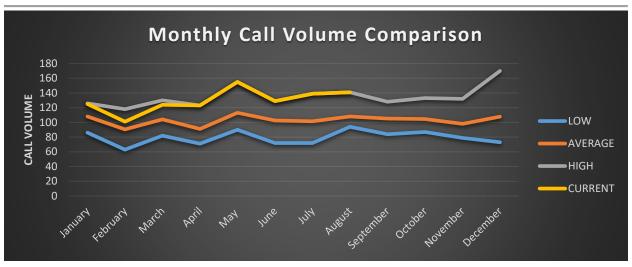




EMS INCIDENTS by DISPATCH REASON

INCIDENT COMPLAINT REPORTED by DISPATCH (EMD CODE)	<u>OCCURANCE</u>
Falls (17)	14
Chest Pain (Non-Traumatic) (10)	13
Breathing Problems (6)	11
Sick Person (26)	11
Lift / Invalid Assist	9
Medical Alarm (32)	9
Unknown Problem / Person Down (32)	8
Abdominal Pain / Problems (1)	7
Pain (26)	5
Psychiatric / Behavioral / Suicide Attempt	5
Cardiac Arrest / Death (9)	4
Stroke / CVA / TIA (28)	4
Back Pain (Non-Traumatic) (5)	3
Diabetic Problem (13)	3
Seizure (12)	3
Unconscious / Syncope (31)	3
Altered Mental Status (26)	2
Assault (4)	2
COVID-19 or Flu-Like Illness (26)	2
Dizziness (26)	2
Nausea / Vomiting(26)	2
Overdose/Misuse of Meds/Poisoning (23)	2
Alcohol Intoxication	1
Allergic Reaction / Stings / Bites (2)	1
Hemorrhage / Laceration / Bleeding (21)	1
MVC / Transportation Incident (29)	1
Stab / Gunshot / Penetrating Trauma	1
Standby	1
Well Person Check	1

PROCEDURE PERFORMED	OCCURANCE
Cardiac: ECG Monitoring (4 lead or Defib Pads)	59
Cardiac: 12-Lead ECG	58
Vascular: IV/Extremity Vein Catheterization	58
Assessment: Patient Assessment	44
COVID/FLU: Surgical Mask Placed on Patient	13
Vascular: Point of Care Blood Lab Analysis	4
Movement: Extrication of Patient	2
Assessment: Orthostatic Vital Signs	2
General: Patient Cooling (Cold Pack or General)	1
Ortho: Spinal Assessment	1
Ortho: Spinal Motion Restriction Applied w/C-Collar	1
Respiratory: BiPAP	1
Respiratory: etCO2 Digital Capnography	1
Soft Tissue: General Wound Care	1
MEDICATION ADMINISTERED	OCCURANCE
Normal Saline	14
Oxygen	11
Ondansetron / Zofran	10
Aspirin	7
Albuterol mixed w/ Ipratropium Bromide (DuoNeb)	4
Lactated Ringers	4
Nitroglycerin	4
Albuterol	3
Fentanyl	3
Dexamethasone (Decadron)	2
Hydromorphone / Dilaudid	2
Ketorolac / Toradol	2
Acetaminophen	1
Adenosine	1
Magnesium Sulfate	1
Midazolam / Versed	1
Naloxone / Narcan	1
Tranexamic Acid (TXA)	1



		SUNDAY	MONDAY	TUESDAY	WEDNESDAY	THURSDAY	FRIDAY	SATURDAY	
0:00	2:59	3	1	1	3	0	2	1	11
3:00	5:59	1	1	0	3	2	3	2	12
6:00	8:59	1	3	2	2	0	3	3	14
9:00	11:59	2	4	1	4	3	4	4	22
12:00	14:59	0	2	5	5	3	1	2	18
15:00	17:59	2	4	4	5	1	2	3	21
18:00	20:59	1	3	1	3	2	1	4	15
21:00	23:59	4	3	2	2	0	2	5	18
	TOTAL	14	21	16	27	11	18	24	

