



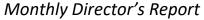


This report was created by the EMS Director of Tri-Town EMS in an effort to report on the activities pertaining to the operations of the Ambulance Service.

REPORTING MONTH/YEAR:	April 2022
REPORT DATE:	May 5, 2022

1. EMS OPERATIONS	 Tri-Town EMS' service area saw 123 EMS incidents in March 2022 109 EMS Incidents were handled by Tri-Town EMS 62 Transports (50.41%) Mutual Aid Companies provided coverage to the Service Area 14 times Mutual Aid was provided to other communities 11 times. Service has processes is in different stages of pursuing 3 applications Pembroke Technical Review Committee Meeting (4/12/22). Service area saw a Traumatic Cardiac Arrest in April. Service performed one (1) Rapid Sequence Intubation (RSI) in April. Skill performed by Paramedics Donovan Funk III and Seth Chidester. Tri-Town EMS responded to Pittsfield on April 13th for a 3-Alarm structure fire. Finished final revision/proofread of policies. Policies are now being read by Deputy Director Craig Clough. Working on Ambulance Specifications for new ambulance. ComStar was down for the better part of April due to a Malware in their system. ComStar assured its clients that there was no data that was taken out of their system. ComStar is back to normal operations. EMS Director on Vacation 4/23 to 5/1
2. AMBULANCES / EQUIPMENT	 AMBULANCE 3: (Back-up) 5,464 Miles Ambulance 3 was used on 1 EMS Incidents. Stryker PowerLoad needs to be adjusted. Stretcher does not completely seat on its own.







	AMBULANCE 8:	(Prima	ary)							
	• 106,579	miles								
	• Ambulanc	e 8 wa	s u	sed on 10)8 EMS I	ncid	lents			
							leak noted.			
						nex	t service.			
	DURABLE MEDICA						1 - 1 - 1			
	• Ambulanc						n Blood Stified, and a			
				-			•			
	loaner was sent to the Service and OOS monitor sent out. Currently waiting on our monitor to									
	return.									
3. STAFFING	FULL TIME PARAME	D103.	4		T					
	PART TIME STAFF:	3	EM		AEMT:	2	PARAMEDIC: 1			
	PER DIEM STAFF:	20					DIC:6			
							orking 3			
	applicat						ected to be Meeting.			
4. TRAINING	MONTHLY NCCP TRA		мау							
4. IKAINING	WONTHLY NCCP TRAINING:			"Toxicology, Neuro and Endocrine Emergencies" by Danielle Byrne,						
				NRP, April 20 th , 1.5 CEU's; 10/27						
				employees attended, 15 total						
				attendees						
	MONTHLY ARTICLE	rainino	G:	EMS WORLD: "How to Get Pediatric						
			Transport Right"; 0.25 CEU's; 19/27 employees completed.							
				911 Podcast: "Simply Stroke";						
				0.25 CEU's, 20/27 employees						
				completed.						
	MONTHLY SKILLS TR	AINING:		17/26 em			-			
	MONTHLY SHIFT TRA	AINING:					iatric Chest			
				Pain"; C						
				employee	s compi	etea	•			
	MONTHLY MEDICAT	ION		N/A						
	REVIEW:		•							
	OTHER:			Protocol	Review	. 8	9 Hospice,			
	JIIILIN.			20/27 em			_			
				0.25CEU'			<u>.</u>			



Tri-Town Emergency Medical Service





5. QUALITY
ASSURANCE /
QUALITY
IMPROVEMENT
(QA/QI)

MONTH	<u>IV's</u>	<u>I.O.'s</u>	<u>ETT</u>	<u>RSI</u>	<u>KING</u>	<u>BiPAP</u>	<u>VENT</u>
Success	39	3	2	1			1
Attempted	52	3	2	1			
Percentage (%)	74.51%	100%	100%	100%			
12-MONTHS	IV'S	I.O.'s	<u>ETT</u>	<u>RSI</u>	KING	BiPAP	VENT
12-101011113	10 3	1.0. 3	<u> </u>	1131	KIIVO	DII AI	VLIVI
Success	526	9	12	4		10	4
Attempted	667	11	13	4			
Percentage (%)	78.9%	81.8%	92.3%	100%			

- Service continues to review 100% of all EMS Incidents. Review is logged on a QA log form.
- General reminders are needed to ensure completeness of Patient Care Reports / EMS Incident Reports.
 - o Complete list of procedures that are performed
 - o Missing Vital Signs
 - o Incomplete Demographics.
- One (1) clinical concern pertaining to documentation found during the QA Process. Employee was verbally remediated and counseling form to follow.
- One (1) ECG Interpretation error found. Employee was remediated.
- POSITIVE FEEDBACK
 - o EMS Crew stayed with Hospice Patient and rendered care for comfort measures until the Hospice RN could arrive. (Paramedic Seth Chidester and Paramedic Donovan Funk)
 - o Traumatic Arrest was managed excellently by responding crew. (Paramedic Seth Chidester and AEMT Timothy St. Germain)
 - o Successful RSI with use of ventilator
 (Paramedic Seth Chidester and Paramedic Donovan
 Funk)
 - o EMS Crew did a great job with managing a patient in cardiac arrest in a public setting. (Paramedic Maurice Paquette and EMT Jada Goodrich).



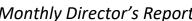




FINANCES

LINE NAME	BUDGETED	MONTH	YTD
Ambulance Revenue	\$455,000.00	\$19,450.23	\$141,777.08
Allenstown Payment	\$233,701.00	719,430.23	\$116,850.50
Pembroke Payment	\$260,609.00		7110,630.30
Miscellaneous Revenue	\$2,500.00		
	·		<u></u>
Interest Momas Dayway	\$1,000.00	\$34.42	\$110.64
TOTAL REVENUE	\$952,810.00	\$19,484.74	\$258,738.22
Full Time Salaries	\$268,755.00	\$19,789.48	\$80,479.44
Per Diem Salaries	\$260,650.00	\$18,917.79	\$63,632.40
Overtime	\$35,800.00	\$2,350.70	\$10,621.22
Health Insurance	\$103,400.00	\$8,281.31	\$33,642.84
Dental Insurance	\$6,750.00	\$540.44	\$2,161.76
Life Insurance	\$240.00	\$16.80	\$67.20
Disability Insurance	\$3,480.00	\$263.03	\$1,052.12
Social Security	\$35,001.00	\$2 , 454.59	\$9,593.45
Medicare	\$8,695.00	\$632.29	\$2,382.89
NH Retirement	\$42,652.00	\$3,112.91	\$12,774.78
Uniforms	\$5 , 250.00	\$753.85	\$1,262.75
Training & Certification	\$3,750.00		\$67.98
Legal Services	\$10,200.00		
Telephone	\$6,000.00	\$245.42	\$1,170.57
Contracted Billing Services	\$22,250.00		\$3 , 657.98
Accounting Services	\$5 , 800.00		
Building Maintenance	\$1.00		
Ambulance & Life Pack Lease	\$85,700.00		
Liability Insurance	\$10,000.00		\$7,261.60
Unemployment Compensation	\$775.00		\$813.35
Worker's Compensation	\$14,900.00		\$11,324.60
Department Supplies	\$16,160.00	\$157.94	\$5 , 345.57
Postage	\$1,250.00	\$7.82	\$7.82
Fuel	\$8,000.00	\$1,029.64	\$2,256.61
Office Supplies	\$3,070.00	\$126.36	\$815.42
Transcription Service	\$900.00		\$259.77
Medical Equipment (Maint.Repl)	\$8,711.00		\$2,386.80
Radio/Communications Equipment	\$1,000.00		
Medical Evaluation	\$4,670.00		
Vehicle Maintenance & Repair	\$8,000.00		\$3,779.64
Computer/Software	\$1,700.00		\$360.00
Equipment & Vehicle Replacement	\$75,000.00		
Grant	\$0.00		\$48,533.88
TOTAL EXPENDITURES	\$1,058,510.00	\$58,771.38	\$305,712.43
REVENUE (-) EXPENDITURES		(\$39,286.64)	(\$46,974.21)
TRANSFER from FUND BALANCE	\$20,000.00		
TRANSFER from CIP	\$85,700.00		
BUDGET BALANCE			
DODGET EMMICE			



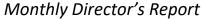




INCIDENT DATA

							٠,	
TOTAL Number of Incident		123				2021 – 11	•	
	Allenstown		52			2021 – 41	•	
	Pembroke		60		(April	2021 – 63)	
	Bow			0				
	Chichester			0				
	Concord			7				
	Deerfield			0				
	Epsom			2				
	Hooksett			0				
	Loudon			0				
	Northwood			0				
	Pittsfield			2				
INCIDENTS Handled by Tri-	Town EMS	109)		(April	2021 – 99)	
Mutual Aid RECEIVED from	other Departments	14			(April	2021 – 13)	
	Bow Fire Dept.			0				
	Chichester Fire Dept.			0				
	Concord Fire Dept.			5 2				
	Epsom Fire Dept.							
Hooksett Fire Dept.				7				
	Pembroke Fire Dept.			0				
Mutual Aid GIVEN to Othe	r Communities	11			/Anril	2021 – 8)		
Widtaal Ala Gively to Othe	Communicies	11			(April	2021 - 0)		
TOTAL Number of Patient's	s TRANSPORTED to the	62			(April	2021 –69		
HOSPITAL								
	Concord Hospital			54	(87.19	%)		
	Catholic Medical Center (CMC)			1	(1.7%)		
	Elliot Hospital			7	(11.29	%)		
	·				•	•		
Average CALL LENGTH in T	IME (Dispatch until Clear from Ca	II) :	L	Hours	6	Minutes	44	Sec
Average Reaction Time (Dispatch until Ambulance Responds)				Hours	0	Minutes	44	Sec
Average Response Time (Di	Average Response Time (Dispatch until Ambulance On Scene)				5	Minutes	52	Sec
Average On-Scene Time			0	Hours	17	Minutes	30	Sec
Average Transport Time			0	Hours	18	Minutes	35	Sec
Average at Hospital Time			0	Hours	23	Minutes	47	Sec







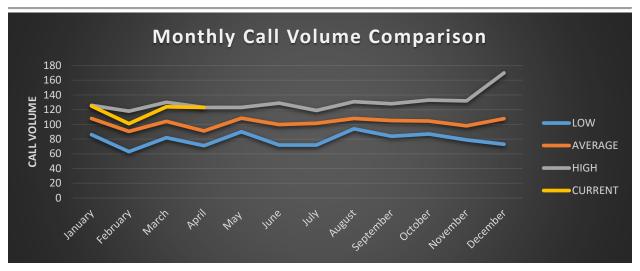
EMS INCIDENTS by DISPATCH REASON

INCIDENT COMPLAINT REPORTED by DISPATCH (EMD CODE)	<u>OCCURANCE</u>
Falls (17)	14
Breathing Problems (6)	9
Sick Person (26)	9
Hemorrhage / Laceration / Bleeding (21)	8
Chest Pain (Non-Traumatic) (10)	7
Lift / Invalid Assist	7
Medical Alarm (32)	7
MVC / Transportation Incident (29)	7
Seizure (12)	5
Unconscious / Syncope (31)	5
Abdominal Pain / Problem (1)	4
Back Pain (Non-Traumatic) (5)	4
Cardiac Arrest / Death (9)	4
Stroke / CVA / TIA (28)	4
Assault (4)	3
Diabetic Problem (13)	3
Psychiatric / Behavioral / Suicide Attempt (25)	3
Unknown Problem / Person Down (32)	3
Pain (26)	2
Standby	2
Well Person Check	2
Allergic Reaction / Stings / Bites (2)	1
Altered Mental Status (26)	1
Dizziness (26)	1
Head Injury (30)	1
Traumatic Injury (30)	1





PROCEDURE PERFORMED	OCCURANCE
Vascular: IV/Extremity Vein Catheterization	51
Cardiac: ECG Monitoring (4 Lead or Defib Pads)	50
Assessment: Patient Assessment	44
Cardiac: 12-Lead ECG Obtained	44
COVID/Flu: Surgical Mask Placed on Patient	18
Ortho: Spinal Motion Restriction Applied w/C-Collar	3
Vascular: IO/Intraosseous Cannulation	3
Cardiac: 15-Lead ECG Obtained	2
Cardiac: CPR (Mechanical Device)	2
Movement: Extrication of Patient	2
Respiratory: Chest Decompression	2
Respiratory: ETT/Intubation (Orotracheal)	2
Respiratory: Suction Airway	2
Assessment: Orthostatic Vital Signs	1
Assessment: Stroke Exam	1
Cardiac: 18-Lead ECG Obtained	1
Movement: Child Transport in Child Restraint System	1
Ortho: Spinal Motion Restriction Withheld per Protocol	1
Ortho: Splinting (General)	1
Respiratory: BVM/Bagged Ventilations (via Mask)	1
Respiratory: Intubation (Using Rapid Sequence/RSI)	1
Respiratory: NPA/Nasopharyngeal Airway Insertion	1
Soft Tissue: General Wound Care	1
Soft Tissue: Tourniquet Application	1
Vascular: EJ/External Jugular Vein Catheterization	1
Vascular: Point of Care Blood Lab Analysis	1
MEDICATION ADMINISTERED	OCCURANCE
Normal Saline	15
Epinephrine 1:10,000 (Epi 0.1mg/ml)	9
Fentanyl	9
Ondansetron / Zofran	9
Oxygen	8
Aspirin	5
Lactated Ringers (LR)	4
Nitroglycerine	4
Albuterol mixed w/Ipratropium Bromide (DuoNeb)	2
Ketorolac / Toradol	2
Midazolam / Versed	2
Acetaminophen	1
Dextrose 10% (D10)	1
Etomidate	1
	1
Magnesium Sulfate	
Methylprednisolone / Soul-Medrol	1
	1 1 1



		SUNDAY	MONDAY	TUESDAY	WEDNESDAY	THURSDAY	FRIDAY	SATURDAY	
0:00	2:59	1	0	2	2	1	2	0	8
3:00	5:59	1	1	1	1	1	0	0	5
6:00	8:59	3	1	2	3	0	1	0	10
9:00	11:59	1	1	3	0	4	1	5	15
12:00	14:59	2	4	2	3	3	2	2	18
15:00	17:59	2	4	5	3	0	7	5	26
18:00	20:59	5	2	2	3	0	6	4	22
21:00	23:59	2	0	4	4	0	2	1	13
	TOTAL	17	13	21	19	9	21	17	

