

Tri-Town Emergency Medical Service

Monthly Director's Report



This report was created by the EMS Director of Tri-Town EMS in an effort to report on the activities pertaining to the operations of the Ambulance Service.

REPORTING MONTH/YEAR:	May 2022
REPORT DATE:	June 6, 2022

1. EMS OPERATIONS

- Tri-Town EMS' service area saw 155 EMS incidents in April 2022
- 139 EMS Incidents were handled by Tri-Town EMS
- 94 Transports (60.65%)
- Mutual Aid Companies provided coverage to the Service Area 16 times
- Mutual Aid was provided to other communities 19 times.
- Service is pursuing 1 application at this time
- May was the second busiest month and had the second highest transport volume since the Service started in 2013.
- Four (4) times in May, Ambulance 3 was staffed in addition to Ambulance 8. These days were trial runs to identify and work out issues with having two ambulances up. Two times we ran two (2) paramedic level ambulance and two times we ran one (1) paramedic level ambulance and one (1) BLS level ambulance. Running two (2) paramedic ambulances proved to be easier, as the ambulances just rotated calls. When it comes to running a BLS and an ALS ambulance, more work is needed to work out the details. The Service will have to address:
 - o Dispatching
 - o Fire Department Triage
 - o Appropriate Ambulance to take the call
 - o ALS Intercept when a BLS ambulance is used on an ALS call (times when Ambulance 8 is previously committed)

During the four (4) days the second ambulance was up, three (3) days the second ambulance was proven to be useful as there were runs that would have been given to Mutual Aid. (four total runs)

- Updating the Service's Orientation Manual.
- Quote received to replace ALS Training Mannequin.





	AMBULANCE 3:	(Back-	-up)						
	• 5,728 Mi	les							
	• Ambulanc	e 3 wa	s us	sed c	on 11	E1	MS Inc	ide	ents.
	71/2017 71/201	(D)							
	AMBULANCE 8:	(Prima	ary)						
	• 108,665			,	1 0		7.40 T		
		Ambulance 8 was used on 128 EMS Incidents Marker light out. Siren Fails to work coolant.							
	Marker light out, Siren Fails to work, coolant leak and exhaust fan not working. Sugarloaf								
	leak, and exhaust fan not working. Sugarloaf Rescue/Emergency Vehicles came to the station to							_	
	correct	_	_		2100	Cai		CIIC	beacton co
	• Ambulanc				ıbe/F	'ilt	ter Se	rvi	ce. Will
	need bra			5					
	DURABLE MEDICA	AL EQUI	PMEI	NT (DME)	:			
	• ALS Trai	ning M	anne	equin	n Quo	te	- \$15	, 44	3.00
	~								Lifts for
									this time) -
							_	_	viders to
	both pat		_	_			11111111	1 Z T	ng risk to
	_		_				rits wa	ere	e ordered,
	_			_		_			placed on the
									ed on the new
	kits.								
2 CTAFFING	FULL TIME PARAMEDICS: 4								
3. STAFFING	FULL TIME PARAME	3		F.	0	۸г	N 4T.	2	PARAMEDIC: 1
	PART TIME STAFF: PER DIEM STAFF:	21	EMT				MT: PARAI		17 (IV (IVIEDIC:
	_								
	• One (1) Service	_						_	liem paramedic
	applican			10110	J G T .		(1) PC	_	Tom parametro
4. TRAINING	MONTHLY NCCP TRA			"Psy	chia	tri	c Emer	rge:	ncies & Pain
					_		_	_	Director
					_	_			RP, May 18 th ,
	2.0 CEU's; 12/27 employees attended, 16 total attendees								
	MONTHLY ARTICLE	TRAINING	-						
	MONTHLY ARTICLE TRAINING: JEMS Videocast: "ECG Consult"; 0.25 CEU's; 22/27 employees								
	completed.								
	911 Podcast: "Syncope					-			
				Syncope"; 0.25 CEU's, 23/27					
				employees completed.					•
	MONTHLY SKILLS TR	AINING		22/2	7 em	pla	vees o	com.	 pleted
			22/27 employees completed				-		





	MONTHLY SHIFT	TRAINING		Surgical Cricothyrotomy"; 0.25								
			CEU's, 24/27 employees completed.									
				Completed.								
	MONTHLY MEDIC	CATION	- 1	N/A								
		REVIEW:				14/21						
	REVIEW.											
	OTHER:			Protocol Review: 5.0 Airway management, 24/27 employees completed, 0.25CEU's								
		1			T		T = . = . =	T				
5. QUALITY	MONTH	<u>IV's</u>	<u>I.O.'s</u>		<u>RSI</u>	<u>KING</u>	BiPAP	<u>VENT</u>				
ASSURANCE /	Success	53					2					
QUALITY	Attempted	76 69.74%										
IMPROVEMENT (QA/QI)	Percentage (%)	03.748										
(QA/QI)	12-MONTHS	<u>IV'S</u>	<u>I.O.'s</u>	<u>ETT</u>	<u>RSI</u>	<u>KING</u>	<u>BiPAP</u>	<u>VENT</u>				
	Success	531	7	8	4		12	3				
	Attempted	680	9	9	4							
	Percentage (%)	78.1%	77.8%	88.9%	100%							
	• Service continues to review 100% of all EMS											
		Incidents. Review is logged on a QA log form. • General reminders are needed to ensure completeness										
	of Patient Care Reports / EMS Incident Reports.											
	o Complete list of procedures that are performed											
	o Missing Vital Signs											
		_		graphics.								
	• One(1) cl			_	_			ion				
	found dur	_										
	paramedic other ser		_		_							
	not avail				or and	that u	ata wa	.S				
					overed	where	Parame	dic				
	Protocol/Licensing issue discovered where Paramedic administered Narcan x2 and the patient regained											
	consciousness and refused transport. The Paramedic											
	dispensed	l a dose	e of N	arcan to	a 3 rd p	party.	The					
	Paramedio											
	instructi	_										
	to disper			_	_			Io				
		further action is anticipated or required.										
	• Tri-Town EMS Incident #22-0510. Paramedic Seth											
	Chidester and AEMT Katherine "Cass" Sevigny responded to a patient having a severe Asthma											
	Attack.	_		_								
		Attack. Symptoms came on quickly and when the ambulance arrived the patient was near cardiac										
	arrest. The ambulance crew aggressively treated the											



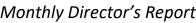
Tri-Town Emergency Medical Service

Monthly Director's Report



patient and with the help of Pembroke Fire
Department, was transported to Concord Hospital.
Upon arrival to the Emergency Department, the
patient was able to speak in full sentences. The ED
staff to include the ED Doctor commend the efforts
of the ambulance crew and give them credit for
saving her life. The patient's husband called the
station the next day, thanking the crew for what
they did. Great Job Seth and Cass!!







FINANCES

LINE NAME	BUDGETED	MONTH	YTD
Ambulance Revenue	\$455,000.00	\$30,890.17	\$172,667.25
Allenstown Payment	\$233,701.00		\$116,850.50
Pembroke Payment	\$260,609.00	\$130,277.50	\$130,277.50
Miscellaneous Revenue	\$2,500.00	\$549.00	\$549.00
Interest	\$1,000.00	\$44.27	\$154.91
TOTAL REVENUE	\$952,810.00	\$161,760.94	\$420,499.16
Full Time Salaries	\$268,755.00	\$20,207.17	\$100,687.41
Per Diem Salaries	\$260,650.00	\$16,644.40	\$86,518.83
Overtime	\$35,800.00	\$2,791.29	\$13,412.75
Health Insurance	\$103,400.00	\$8,281.31	\$41,924.15
Dental Insurance	\$6,750.00	\$540.44	\$2,702.20
Life Insurance	\$240.00	\$16.80	\$84.00
Disability Insurance	\$3,480.00	\$333.52	\$1,385.64
Social Security	\$35,001.00	\$2,457.86	\$12,438.38
Medicare	\$8,695.00	\$610.50	\$3,089.53
NH Retirement	\$42,652.00	\$3,233.58	\$16,008.51
Uniforms	\$5,250.00		\$1,262.75
Training & Certification	\$3,750.00	\$202.27	\$270.25
Legal Services	\$10,200.00	\$40.00	\$40.00
Telephone	\$6,000.00	\$700.48	\$1,871.05
Contracted Billing Services	\$22,250.00	\$3,390.46	\$7,048.44
Accounting Services	\$5,800.00		
Building Maintenance	\$1.00		
Ambulance & Life Pack Lease	\$85,700.00		
Liability Insurance	\$10,000.00		\$7,261.60
Unemployment Compensation	\$775.00		\$813.35
Worker's Compensation	\$14,900.00		\$11,324.60
Department Supplies	\$16,160.00	\$1,389.50	\$6,735.07
Postage	\$1,250.00		\$7.82
Fuel	\$8,000.00	\$869.29	\$3,125.90
Office Supplies	\$3,070.00	\$157.03	\$972.45
Transcription Service	\$900.00		\$259.77
Medical Equipment (Maint.Repl)	\$8,711.00	\$1 , 670.40	\$4,057.20
Radio/Communications Equipment	\$1,000.00		
Medical Evaluation	\$4,670.00	\$641.00	\$641.00
Vehicle Maintenance & Repair	\$8,000.00	\$1 , 576.81	\$5,356.45
Computer/Software	\$1,700.00		\$360.00
Equipment & Vehicle Replacement	\$75 , 000.00		
Grant	\$0.00		\$48,533.88
TOTAL EXPENDITURES	\$1,058,510.00	\$65,754.11	\$378,192.97
REVENUE (-) EXPENDITURES		\$96,006.83	\$42,306.19
TRANSFER from FUND BALANCE	\$20,000.00		
TRANSFER from CIP	\$85,700.00		
BUDGET BALANCE			



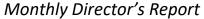




INCIDENT DATA

TOTAL Number of Inciden				155		2021 – 12	-	
	Allenstown		6			2021 – 62)		
	Pembroke		7	1	(May	2021 – 53)		
	Bow			0				
	Chichester			0				
	Concord			14				
	Deerfield			1				
	Epsom			2				
	Hooksett			0				
	Loudon			1				
	Northwood			1				
	Pittsfield			0				
INCIDENTS Handled by Tri	-Town EMS	13	9		(May	2021 - 10	6)	
Mutual Aid RECEIVED from	n other Departments	16			(May	2021 – 17)	
	Bow Fire Dept.			0				
	Chichester Fire Dept.			0				
	Concord Fire Dept.			8				
	Epsom Fire Dept.							
	Hooksett Fire Dept.			6				
	Pembroke Fire Dept.			0				
	·							
Mutual Aid GIVEN to Othe	er Communities	19			(May	2021 – 8)		
TOTAL Number of Patient	's TRANSPORTED to the	94	(60	.65%)	(May	2021 -75)		
HOSPITAL					•			
	Concord Hospital			75	(79.89	%)		
	Catholic Medical Center (CMC)			5	(5.3%)		
	Elliot Hospital			14	(14.99	=		
	·				•	,		
Average CALL LENGTH in 1	TIME (Dispatch until Clear from Ca	all)	1	Hours	21	Minutes	20	Sec
Average Reaction Time (Dispatch until Ambulance Responds)			0	Hours	0	Minutes	47	Sec
	Average Response Time (Dispatch until Ambulance On Scene)			Hours	6	Minutes	42	Sec
Average On-Scene Time			0	Hours	16	Minutes	42	Sec
Average Transport Time			0	Hours	19	Minutes	8	Sec
Average at Hospital Time			0	Hours	38	Minutes	48	Sec







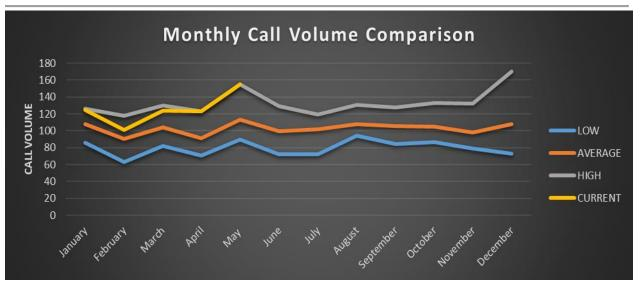
EMS INCIDENTS by DISPATCH REASON

INCIDENT COMPLAINT REPORTED by DISPATCH (EMD CODE)	<u>OCCURANCE</u>
Breathing Problems (6)	23
Falls (17)	20
Sick Person (26)	14
Chest Pain (Non-Traumatic) (10)	11
Psychiatric / Behavioral / Suicide Attempt (25)	9
Abdominal Pain / Problems (1)	8
Medical Alarm (32)	7
MVC / Transportation Incident (29)	7
Unconscious / Syncope (31)	6
Back Pain (Non-Traumatic) (5)	5
Seizure (12)	5
Stroke / CVA / TIA (28)	5
Dizziness (26)	4
Unknown Problem / Person Down (32)	4
Assault (4)	3
Lift / Invalid Assist	3
Overdose / Misuse of Meds / Poisoning (23)	3
Diabetic Problem (13)	2
Hemorrhage / laceration / Bleeding (21)	2
Pain (26)	2
Traumatic Injury (30)	2
Alcohol Intoxication	1
Allergic Reaction / Stings / Bites (2)	1
Altered Mental Status (26)	1
Burns / Explosion (7)	1
No Other Appropriate Choice	1
Standby	1





PROCEDURE PERFORMED	OCCURANCE
Vascular: IV/Extremity Vein Catheterization	76
Cardiac: ECG Monitoring (4 Lead or Defib Pads)	73
Assessment: Patient Assessment	59
Cardiac: 12-Lead ECG Obtained	56
COVID/Flu: Surgical Mask Placed on Patient	30
Respiratory: ETCO2 Digital Capnography	4
Assessment: Stroke Exam	2
Respiratory: BiPAP	2
Soft Tissue: General Wound Care	2
Assessment: Orthostatic Vital Signs	1
General: Patient Cooling (Cold Pack or General)	1
Movement: Movement via Extrication Device (Full Length)	1
Ortho: Spinal Assessment	1
Ortho: Spinal Motion Restriction applied w/C-Collar	1
Ortho: Splinting (General)	1
Respiratory: BVM/Bagged Ventilations (via Mask)	1
MEDICATION ADMINISTERED	OCCURANCE
LUAVUEH	1 18
Oxygen Normal Saline	18
Normal Saline	16
Normal Saline Albuterol mixed w/Ipratropium Bromide (DuoNeb)	16 12
Normal Saline Albuterol mixed w/Ipratropium Bromide (DuoNeb) Albuterol	16 12 6
Normal Saline Albuterol mixed w/Ipratropium Bromide (DuoNeb) Albuterol Ondansetron / Zofran	16 12 6 5
Normal Saline Albuterol mixed w/Ipratropium Bromide (DuoNeb) Albuterol Ondansetron / Zofran Aspirin	16 12 6 5 4
Normal Saline Albuterol mixed w/Ipratropium Bromide (DuoNeb) Albuterol Ondansetron / Zofran Aspirin Fentanyl	16 12 6 5 4
Normal Saline Albuterol mixed w/Ipratropium Bromide (DuoNeb) Albuterol Ondansetron / Zofran Aspirin Fentanyl Dexamethasone (Decadron)	16 12 6 5 4 4 3
Normal Saline Albuterol mixed w/Ipratropium Bromide (DuoNeb) Albuterol Ondansetron / Zofran Aspirin Fentanyl Dexamethasone (Decadron) Epinephrine 1:1,000 (Epi lmg/ml)	16 12 6 5 4 4 3 3
Normal Saline Albuterol mixed w/Ipratropium Bromide (DuoNeb) Albuterol Ondansetron / Zofran Aspirin Fentanyl Dexamethasone (Decadron) Epinephrine 1:1,000 (Epi 1mg/ml) Ketorolac / Toradol	16 12 6 5 4 4 3 3
Normal Saline Albuterol mixed w/Ipratropium Bromide (DuoNeb) Albuterol Ondansetron / Zofran Aspirin Fentanyl Dexamethasone (Decadron) Epinephrine 1:1,000 (Epi 1mg/ml) Ketorolac / Toradol Lactated Ringers (LR)	16 12 6 5 4 4 3 3 3
Normal Saline Albuterol mixed w/Ipratropium Bromide (DuoNeb) Albuterol Ondansetron / Zofran Aspirin Fentanyl Dexamethasone (Decadron) Epinephrine 1:1,000 (Epi 1mg/ml) Ketorolac / Toradol Lactated Ringers (LR) Metoclopramide / Reglan	16 12 6 5 4 4 3 3 3 3
Normal Saline Albuterol mixed w/Ipratropium Bromide (DuoNeb) Albuterol Ondansetron / Zofran Aspirin Fentanyl Dexamethasone (Decadron) Epinephrine 1:1,000 (Epi 1mg/ml) Ketorolac / Toradol Lactated Ringers (LR) Metoclopramide / Reglan Diltiazem / Cardizem	16 12 6 5 4 4 3 3 3 3 3 2
Normal Saline Albuterol mixed w/Ipratropium Bromide (DuoNeb) Albuterol Ondansetron / Zofran Aspirin Fentanyl Dexamethasone (Decadron) Epinephrine 1:1,000 (Epi 1mg/ml) Ketorolac / Toradol Lactated Ringers (LR) Metoclopramide / Reglan Diltiazem / Cardizem Epi Pen Adult	16 12 6 5 4 4 3 3 3 3 3 3 2 2
Normal Saline Albuterol mixed w/Ipratropium Bromide (DuoNeb) Albuterol Ondansetron / Zofran Aspirin Fentanyl Dexamethasone (Decadron) Epinephrine 1:1,000 (Epi 1mg/ml) Ketorolac / Toradol Lactated Ringers (LR) Metoclopramide / Reglan Diltiazem / Cardizem Epi Pen Adult Magnesium Sulfate	16 12 6 5 4 4 3 3 3 3 3 3 2 2
Normal Saline Albuterol mixed w/Ipratropium Bromide (DuoNeb) Albuterol Ondansetron / Zofran Aspirin Fentanyl Dexamethasone (Decadron) Epinephrine 1:1,000 (Epi 1mg/ml) Ketorolac / Toradol Lactated Ringers (LR) Metoclopramide / Reglan Diltiazem / Cardizem Epi Pen Adult Magnesium Sulfate Methylprednisolone / Solu-Medrol	16 12 6 5 4 4 3 3 3 3 3 2 2 2
Normal Saline Albuterol mixed w/Ipratropium Bromide (DuoNeb) Albuterol Ondansetron / Zofran Aspirin Fentanyl Dexamethasone (Decadron) Epinephrine 1:1,000 (Epi 1mg/ml) Ketorolac / Toradol Lactated Ringers (LR) Metoclopramide / Reglan Diltiazem / Cardizem Epi Pen Adult Magnesium Sulfate Methylprednisolone / Solu-Medrol Naloxone / Narcan	16 12 6 5 4 4 3 3 3 3 3 2 2 2 2 2
Normal Saline Albuterol mixed w/Ipratropium Bromide (DuoNeb) Albuterol Ondansetron / Zofran Aspirin Fentanyl Dexamethasone (Decadron) Epinephrine 1:1,000 (Epi 1mg/ml) Ketorolac / Toradol Lactated Ringers (LR) Metoclopramide / Reglan Diltiazem / Cardizem Epi Pen Adult Magnesium Sulfate Methylprednisolone / Solu-Medrol Naloxone / Narcan Nitroglycerin	16 12 6 5 4 4 3 3 3 3 3 3 2 2 2 2 2 2
Normal Saline Albuterol mixed w/Ipratropium Bromide (DuoNeb) Albuterol Ondansetron / Zofran Aspirin Fentanyl Dexamethasone (Decadron) Epinephrine 1:1,000 (Epi 1mg/ml) Ketorolac / Toradol Lactated Ringers (LR) Metoclopramide / Reglan Diltiazem / Cardizem Epi Pen Adult Magnesium Sulfate Methylprednisolone / Solu-Medrol Naloxone / Narcan Nitroglycerin Acetaminophen	16 12 6 5 4 4 3 3 3 3 3 2 2 2 2 2 2 2
Normal Saline Albuterol mixed w/Ipratropium Bromide (DuoNeb) Albuterol Ondansetron / Zofran Aspirin Fentanyl Dexamethasone (Decadron) Epinephrine 1:1,000 (Epi lmg/ml) Ketorolac / Toradol Lactated Ringers (LR) Metoclopramide / Reglan Diltiazem / Cardizem Epi Pen Adult Magnesium Sulfate Methylprednisolone / Solu-Medrol Naloxone / Narcan Nitroglycerin Acetaminophen Dextrose 10% (D10)	16 12 6 5 4 4 3 3 3 3 3 2 2 2 2 2 2 2 2
Normal Saline Albuterol mixed w/Ipratropium Bromide (DuoNeb) Albuterol Ondansetron / Zofran Aspirin Fentanyl Dexamethasone (Decadron) Epinephrine 1:1,000 (Epi 1mg/ml) Ketorolac / Toradol Lactated Ringers (LR) Metoclopramide / Reglan Diltiazem / Cardizem Epi Pen Adult Magnesium Sulfate Methylprednisolone / Solu-Medrol Naloxone / Narcan Nitroglycerin Acetaminophen	16 12 6 5 4 4 3 3 3 3 3 2 2 2 2 2 2 2



		SUNDAY	MONDAY	TUESDAY	WEDNESDAY	THURSDAY	FRIDAY	SATURDAY	
0:00	2:59	2	4	1	0	0	1	2	10
3:00	5:59	2	3	0	1	0	3	1	10
6:00	8:59	0	5	0	3	0	1	2	11
9:00	11:59	3	3	5	3	0	7	6	27
12:00	14:59	8	3	2	2	6	3	2	26
15:00	17:59	3	5	5	5	4	3	4	29
18:00	20:59	5	4	2	0	4	4	1	20
21:00	23:59	4	2	3	2	3	3	1	18
	TOTAL	27	29	18	16	17	25	19	

